# WF DE

Check-valve

# **Technical datasheet**







### **Description**

The non-return valve WF DE is certified to the NF antipollution norms. This non-return valve is designed for the protection of drinking water network against polluted backflow which has no recognized toxic or microbiological risks to human health. It is particularly suitable for mounting after watermeter.

- Minimum head loss, silence and robustness
- Does not generate hammering
- Double axial guiding with return spring

- Excellent sealing at high as well as at low pressure ensured by a specially designed lip ring-seal
- 2 tapped bosses 1/8" brass plugs



## WF DE

Check-valve

DN		PFA Ref.		Weight	
С	RACC	in bar		Kg	
15	3/4"	10	2224120	0,195	

<sup>\*</sup> C : gauge/counter

#### Important:

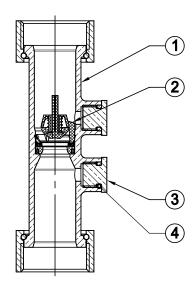
The temperature and pressure indications given for the different fluid categories (L1/L2/G1/G2) do not constitute a guarantee of use. It is therefore essential to validate the use of the products according to the operating conditions with our recommendations department.

In addition, instruction manuals are available on our website www.socla.com or on request from our sales department.

Technical features					
Operating temperature	Mini10°C / continuous 65°C / maxi. 90°C				
Permissible operating temperature (PFA) in water	See table above				
Maximum permissible (PS) other mediums	See table above				
Connection	Double union nut, cylindrical gas thread				
Mediums	Drinking water, other fluids consult us				

#### Nomenclature and materials

N°	Designation	Materials
1	Body + Nut	Brass
2	Check valve	Hostaform / EPDM / Inox
3	Plug	Brass
4	Seal	EPDM





# **Approvals**





#### **International Construction Standards:**

NF Antipollution mark NF EN 13959 ISO 228

# **Application**

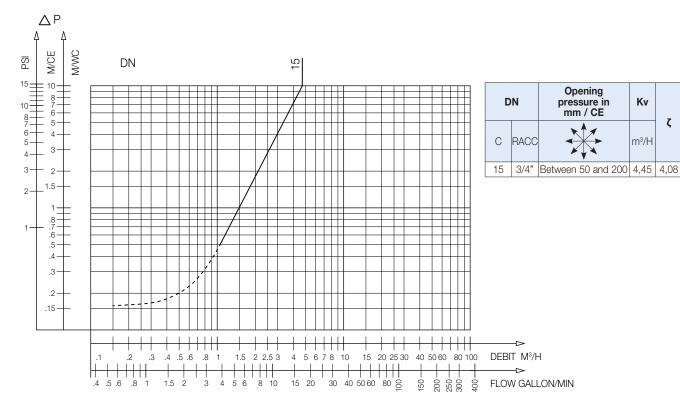
Building, water distribution, protection of drinking water.

# **Operating**

#### Direction for use:

• Solid line: Valve completely open

• Dotted line: Opening stage of valve

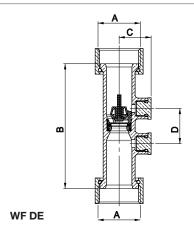


WF DE - Headloss chart

3

# **Sizing**

DN	Connection A		В	С	D
С	RACC	mm	mm	mm	mm
15	3/4"	20/27	78	20	22



The descriptions and photographs contained in this product specification sheet are supplied by way of information only and are not binding.

Watts reserves the right to carry out any technical and design improvements to its products without prior notice. Warranty: All sales and contracts for sale are expressly conditioned on the buyer's assent to Watts terms and conditions found on its website at www.watts.com. Watts hereby objects to any term, different from or additional to Socia terms, contained in any buyer communication in any form, unless agreed to in a writing signed by an officer of Watts.



#### **WATTS INDUSTRIES France**

1590 avenue d'Orange • CS 10101 Sorgues 84275 VEDENE CEDEX • France
Tél. +33 (0)4 90 33 28 28 • Fax +33 (0)4 90 33 28 39
contact@wattswater.com • www.wattswater.fr