FW

Antipollution insert checkvalve - EB type System 01

Technical Data Sheet







Description

Antipollution insert checkvalve FI guarantee the protection of drinking water against a risk of pollution from a fluid of category 2.

- Minimum head loss
- Noiseless due to a split obturator
- Do not generate hammering

- Axial guidance obturator with return spring
- Meet the requirements of european aprovals



FW

Antipollution insert checkvalve - EB type - System 01

DN	PFA	PS in bar				Cat.	Ref.	Weight
	in bar	L1	L2	G1	G2	ou	11011	Kg
10	10	10	10	10	10	4.3	2224141	0,002

Important notice:

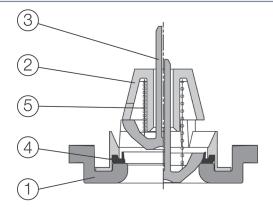
The temperature and pressure indications given for the various categories of fluids (L1/L2/G1/G2) are under no circumstances a guarantee that they are suitable for your system. Therefore, it is essential to validate the use of the products under given operating conditions with our technical department.

In addition, the operating instructions are available on our website www.socla.com or by simply asking our sales department.

Technical features					
Operation temperatures	Continuous -10°C up to 65°C / Maxi.: 85°C (in case of an accidental peak during 1h)				
Permissible operating pressure (PFA) in water	See table above				
Maximum permissible pressure (PS) other mediums	See table above				
Connection	Incorporation in a device				
Mediums	Drinking water, clear liquids gaz				

Nomenclature and materials

N°	Description	Materials
1	Body	POM (Polyacétal)
2	Guide	POM (polyacétal)
3	Obturator	POM (polyacétal)
4	Seal	NBR
5	Spring	Stainless steel





Approvals

ACS kiwa







Application

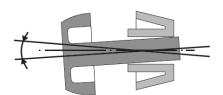
FI checkvalves are mainly incorporated in boilers, waters heater and washers.

Fonctionnement

Some vibrations can occur at low flow rates. These vibrations are genarated by possible lateral movements of the valve. Until now it was impossible to avoid this effect without affected hydraulic characteristics.

Thanks to the unique guide system by slotted stem that eliminates the possibility of movements and optimal hydraulic profile, vibration are eliminated.

By providing this guidance without the possibility of movements avoids calcareous deposits and vibration, ensuring a flowless and quiet operation for years.



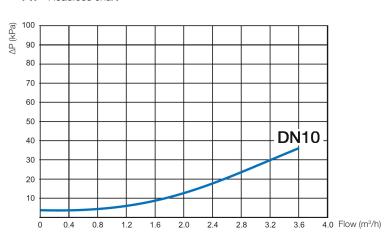
Classic obturator guidance



WATTS obturator guidance

Operation

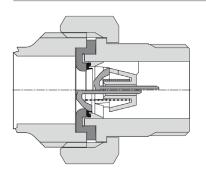
FW - Headloss chart



Sizing

Ref.

2224141



DN

mm

10

ØΑ

mm

ØB

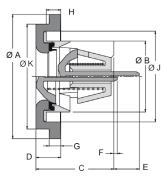
mm

23 _{±0,1} 13,13 _{max}

С

mm

14,4 _{±0,2}



D

mm

4,6 _{±0,1}

Е

mm

4,7 _{±0,2}

F	G	Н	ØJ	ØK
mm	mm	mm	mm	mm

 $0.7_{\pm 0.2}$ | $2.15_{\pm 0.1}$ | $2.7_{\pm 0.1}$ | $16.8_{\pm 0.05}$ | $19.4_{\pm 0.1}$

FW

The descriptions and photographs contained in this product specification sheet are supplied by way of information only and are not binding.

Watts reserves the right to carry out any technical and design improvements to its products without prior notice. Warranty: All sales and contracts for sale are expressly conditioned on the buyer's assent to Watts terms and conditions found on its website at www.watts.com. Watts hereby objects to any term, different from or additional to Socia terms, contained in any buyer communication in any form, unless agreed to in a writing signed by an officer of Watts.



WATTS INDUSTRIES France

1590 avenue d'Orange • CS 10101 Sorgues 84275 VEDENE CEDEX • France
Tel. +33 (0)4 90 33 28 28 • Fax +33 (0)4 90 33 28 39
contact@wattswater.com • www.wattswater.co.uk