BT-A03 HC RF Serie

Wireless analog Heat&Cool room thermostat Vision® Wireless

Technical Data Sheet





wattswater.fr



Description

Vision® Wireless enables temperature control of individual rooms in heating and/or cooling systems.

It is a wireless system that requires the use of a wireless room thermostat to control the temperature of individual rooms through remote contacts.

The Vision[®] system allows full remote control of the system using any browser from your PC or the dedicated smartphone app (iOS or Android) using the system's Wi-Fi connection.



VISION® WIRELESS A03 HC RF SERIES

The A03 HC RF analog wireless thermostat has been designed to electronically control various types of heating and/or cooling systems. Temperature control is based on an internal sensor. An external probe ($10k\Omega$ probe - P01228) can be connected without any additional external power supply.

A LED indicates when heating or cooling is on.

Туре	Part No.	Description
BT-A03 HC RF	P08062	Analog Wireless Heat&Cool room thermostat Vision [®] Wireless A03 HC RF

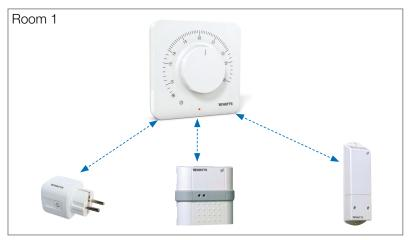
- Thermostat compatible with Vision® Wireless system
- Smartphone app control capability when paired with BT-CT02 RF headunit
- Heating and cooling system control
- Frost protection function
- Wall or portable installation
- Powered by 2 AAA batteries supplied

Optional: external probe.

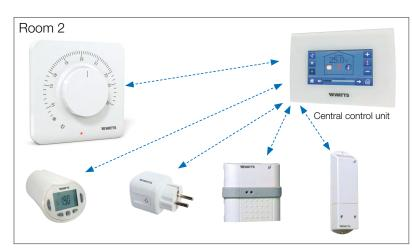
Technical specifications			
Operating temperature	0 to +50°C		
Shipping and storage temperature	-20°C to +60°C		
IP rating	IP30		
Protection class	Class II		
Temperature accuracy	0.1°C		
ErP Class	Level I (1%)		
Regulation type	Hysteresis 0.28°C		
Temperature ranges: Comfort / Reduced / Anti-freeze	+7 to +30°C / +7 to +30°C (0.5°C step) / +7°C		
Power supply	2 AAA LR03 1.5V Alkaline batteries, Life ~2 years		
Radio frequency	868 MHz, <10mW, Bidirectional communication		
Sensor	Internal and/or external (in option) NTC 10k Ω at 25°C		
Standards	2014/35/EU, 2014/30/EU, 2014/53/EU, 2011/65/EU, 2012/19/EU, 2015/1188/EU		



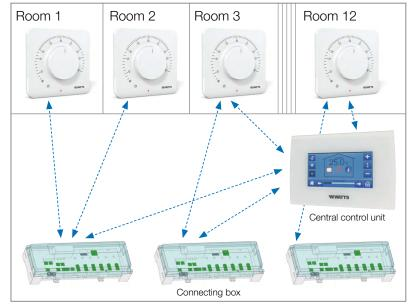
Examples of installation type



- Type 1 (room with thermostat and one or more receivers)
- Pair each receiver to the thermostat.
- Receivers control the system based on the thermostat temperature.



- Type 2 (room with thermostat and one or more receivers or thermostatic heads)
- Pair the thermostat with the central control unit before pairing the other devices.
- The other devices proceed with system control on the basis of thermostat temperature.



- Type 3 (floor heating system)
- Each thermostat is paired with a connecting box. The connecting box can be paired with a central control unit (BT-CT). Pair the thermostat with the connecting box before pairing the other devices.
- During pairing, the central control unit automatically creates rooms according to the number of thermostats (rooms) paired with the connecting box. Default names are assigned to the rooms. You can change these in the "House creation" menu (you can identify these rooms with different set-point temperatures).

Specification text


BT-A03 HC RF Series

The WATTS Vision[®] system BT-A03 HC RF controls the multi-zone heating and/or cooling system (up to 50 zones) with a complete remote control from your PC or the dedicated smartphone app. Analog wireless room thermostat for temperature control of individual rooms in a heating or cooling system. It can control 22CX electrothermal motors via the Vision[®] Wireless connection box. Temperature control is based on an internal sensor. An external probe (SENSOR 10k Ω - P01228) can be connected without any additional external power supply. A LED indicates the switching on of the heating by the activation of the signal.


Complies with standards: 2014/35/EU, 2014/30/EU, 2014/53/EU, 2011/65/EU, 2012/19/EU, 2015/1188/EU.

Overall dimensions (mm)

BT-A03 HC RF







The descriptions and photographs contained in this product specification sheet are supplied by way of information only and are not binding.

Watts Industries reserves the right to carry out any technical and design improvements to its products without prior notice. Warranty: All sales and contracts for sale are expressly conditioned on the buyer's assent to Watts terms and conditions found on its website at www.wattsindustries.com. Watts hereby objects to any term, different from or additional to Watts terms, contained in any buyer communication in any form, unless agreed to in a writing signed by an officer of Watts.



Watts Industries France 1590 avenue d'Orange • CS 10101 Sorgues 84275 VEDENE CEDEX • FRANCE Tél. +33 (0)4 90 33 28 28 • Fax +33 (0)4 90 33 28 29/39 contact@wattswater.com • www.wattswater.fr