Air Vent Valves

Air vent valves with float

Technical Data Sheet





watts.eu



Description

The valves DUOVENT **DUO**, **DUO/R Series**, INTERVENT **INT, INT/R, INT/AV15 Series**, FLOATVENT **2161C Series**, MICROVENT **MKV**, **MKVR**, **MKL**, **MKLR Series**, HYBRIVENT **MHV**, **MHVR**, **MHL**, **MHLR Series** and MAXIVENT **MXV Series** are automatic and/or manual devices for discharging air from heating and air-conditioning systems. These devices should be used in close loop hydronic application only.



DUO

DUOVENT

Automatic and manual air vent valve with removable cover for inspection. Body and cover in brass CW617N. Corrosion-resistant polyethylene float. PN12.

Maximum working pressure: 12 bar.

Maximum working temperature: 115°C. Automatic venting capacity at 3 bar: 20 l/min. Manual venting capacity at 3 bar: 100 l/min.

Also suitable for water containing additive (glycol up to 50%).

Туре	Part. no.	DN	Weight (g)	Box	
DUO10	0248210	3/8"	140	1	
DUO-K10	0248210-K10	3/8"	1450	10	
DUO15	0248215	1/2"	140	1	
DUO15-K10	0248215-K10	1/2"	1450	10	
DUO20	0248220	3/4"	140	1	
DUO20-K10	0248220-K10	3/4"	1450	10	



DUO/R

DUOVENT WITH RIA.

Air vent valve like DUO but complete with automatic shut-off valve RIA.

Туре	Part. no.	DN	Weight (g)	Box
DUO10.R10	0248310	3/8"	165	1
DUO10.R10-K10	0248310-K10	3/8"	1700	10
DUO10.R15	0248311	1/2"	185	1
DUO10.R15-K10	0248311-K10	1/2"	1900	10



INT

NEW INTERVENT.

Automatic air vent valve with removable cover for inspection. Body and cover in brass CW617N. Corrosion-resistant polyethylene float. PN12. Maximum working pressure: 12 bar. Maximum working temperature: 115°C. Also suitable for water containing additive (glycol up to 50%).

Туре	Part. no.	DN	Weight (g)	Box	
INT10	0248010	3/8"	140	1	
INT10-K10	0248010-K10	3/8"	1450	10	
INT15	0248015	1/2"	140	1	
INT15-K10	0248015-K10	1/2"	1450	10	
INT20	0248020	3/4"	140	1	
INT20-K10	0248020-K10	3/4"	1450	10	



INT/R

NEW INTERVENT WITH RIA.

Automatic air vent valve like INT but complete with automatic shut-off valve RIA.

Туре	Part. no.	DN	Weight (g)	Box
INT10.R10	0248110	3/8"	165	1
INT10.R10-K10	0248110-K10	3/8"	1700	10
INT10.R15	0248111	1/2"	185	1
INT10.R15-K10	0248111-K10	1/2"	1900	10





INT/AV15

NEW INTERVENT ELBOW MODEL

Automatic air vent valve with removable cover for inspection and lateral connection. Body and cover in brass CW617N. Corrosion-resistant polyethylene float. PN12. Maximum working pressure: 12 bar. Maximum working temperature: 115°C. Also suitable for water containing additive (glycol up to 50%).

Туре	Part. no.	DN	Weight (g)	Вох
INT10.AV15	0248016	1/2"	145	1
INT10.AV15-K10	0248016-K10	1/2"	1500	10





2161C

FLOATVENT

Vertical automatic air vent valve. **Pre-sealed with O-ring**. Suitable for installation on the head connections of coplanar manifolds. CW617N brass body. PN10. Maximum temperature: 110°C.

Туре	Part No.	DN	Weight (g)
2161C	2161C38	3/8"	135
2161C	2161C12	1/2"	150
2161C	2161C34	3/4"	160
2161C	2161C1	1"	170

MKV

MICROVENT

Vertical automatic air vent valve. CW617N brass body and cover. Pre-sealed with O-ring. PN12. Maximum temperature: 110°C. Also suitable for water with additive (glycol up to 50%).

Туре	Part No.	DN	Weight (g)
MKV	0251210	3/8"	140



MKVR

MICROVENT

MKV Series vertical automatic air vent valve with pre-sealed automatic shut-off valve.

Туре	Part No.	DN	Weight (g)
MKVR	0251310	3/8"	165



MKL

MICROVENT

Lateral automatic air vent valve. CW617N brass body and cover. **Pre-sealed** with O-ring. PN12. Maximum temperature: 110°C.

Also suitable for water with additive (glycol up to 50%).

Туре	Part No.	DN	Weight (g)
MKL	0252210	3/8"	140





MKLR

MICROVENT

MKL Series lateral automatic air vent valve with pre-sealed automatic shut-off valve.

Туре	Part No.	DN	Weight (g)
MKLR	0252310	3/8"	165

MHV

HYBRIVENT VERTICAL

Automatic vertical air vent valve. Body in brass CW617N. Cover in composite material. Sealed with O-Ring. PN12. Maximum working pressure: 10bar. Maximum working temperature: 110°C. Also suitable for water containing additive (glycol up to 50%).

Туре	Part number	DN	Weight (g)	Box	
MHV10	0246010	3/8"	80	1	
MHV10-K10	0246010-K10	3/8"	850	10	

MHV/R

HYBRIVENT VERTICAL WITH RIA

Automatic vertical air vent valve like MHV Series with automatic sealed shut-off valve.

Туре	Part number	DN	Weight (g)	Box
MHV10.R10	0246110	3/8"	105	1
MHV10.R10-K10	0246110-K10	3/8"	1200	10
MHV10.R15	0246111	1/2"	125	1
MHV10.R15-K10	0246111-K10	1/2"	1400	10



MHL

HYBRIVENT HORIZONTAL

Automatic side air vent valve. Body in brass CW617N. Cover in composite material. Sealed with O-Ring. PN12. Maximum working pressure: 10 bar. Maximum working temperature: 110°C. Also suitable for water containing additive (glycol up to 50%).

Туре	Part number	DN	Weight (g)	Box
MHL10	0247010	3/8"	80	1
MHL-K10	0247010-K10	3/8"	850	10



MHL/R

HYBRIVENT HORIZONTAL WITH RIA

Automatic side air vent valve like MHL Series with automatic sealed shut-off valve.

Part number	DN	Weight (g)	Box	
0247110	3/8"	105	1	
0247110-K10	3/8"	1200	10	
0247111	1/2"	125	1	
0247111-K10	1/2"	1400	10	
	0247110 0247110-K10 0247111	0247110 3/8" 0247110-K10 3/8" 0247111 1/2"	0247110 3/8" 105 0247110-K10 3/8" 1200 0247111 1/2" 125	0247110 3/8" 105 1 0247110-K10 3/8" 1200 10 0247111 1/2" 125 1







MXV

MAXIVENT

High-flow automatic air vent valve. Equipped with manual vent valve. Cast iron body and cover with epoxy paint finish. PN12 Maximum operating temperature: 100°C. 3/8"F air outlet connection.

Туре	Part No.	DN	Weight (g)
MXV	0253020	3/4"	4380
MXV	0253025	1"	4440
MXV	0253032	1.1/4"	4400



2311C

CHECKVENT

Pre-sealed check valve for vertical automatic air vent valve P/N 2161C38.

Туре	Part No.	DN	Weight (g)
2311C	2311C38	3/8"	25



RIA

Automatic shut-off valve for automatic air vent valves **INT, DUO, MKV, MKL, MHV, MHL Series** with device for quick and total drainage of water from the valve.

Туре	Part. no.	DN	Weight (g)
RIA	0259010	3/8" x 3/8"	25
RIA	0259016	3/8" x 1/2"	45
RIA	0259015	1/2" x 1/2"	

Application

These devices are used in all traditional heating systems (independent, central, radiant panel, etc.) for discharging air during the filling phase and the air released into the water during the heating phase, which obstructs the normal circulation of the heat carrier fluid above all at the points where it circulates at a low speed (heat emitters), thus reducing their thermal efficiency.

The air vent valves allow the air to be discharged at the points of the system where it accumulates (distribution manifolds, tops of the risers or directly in the boiler).

Operation

The automatic operation of the air vent valves is based on a float system ensuring tight seal: valve opening and closing is determined by the float movement (up-down).

When there is air in the valve, the force of the float weight acts on the lever which is integral with the plug, thus causing it to move down. In such situation the seat is free and allows the air to be vented outside.

When filling the system with water, the air entrapped in the water circuit is pushed towards the outside via the valves. As soon as all the entrapped air is discharged, the water, entering the tank, pushes the float up. Consequently the lever moves the plug to press against the seat thus ensuring tight sealing of the system, thus preventing the heat carrier fluid from flowing out. The design feature of this device is that it enables air to be discharged from the system automatically while it is being emptied. **2311C Series** or **RIA Series** check valves may be used to carry out maintenance work while the system is pressurized.

The operation of the check value is based on a spring-activated device, sensitive to the pressure of the system, which ensures a seal by means of O-Rings made of EPDM when there is no air vent value.

The reliability of the air vent valves is ensured by a series of tests carried out on 100% of products to check that the body and its components are watertight.



DUOVENT

In addition to its automatic air venting feature, the **DUOVENT, DUO, DUO/R Series**, valve is provided with a device allowing manual air venting.

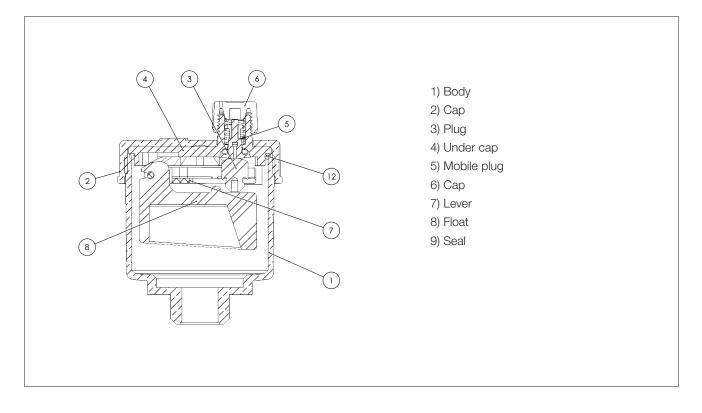
The manual air vent device offers the following advantages:

a) it allows checking the valve for correct operation

b) it allows reducing times for discharging air from the system by increasing the discharge flow rate c) easier cleaning of the orifice by forcing water to flow through it.

Manual venting is actuated by pushing down mobile plug (5); this can be done by exerting a pressure on the surface, for example with a screw driver. Such operation shifts mobile plug (5) to a position lower than the seat, thus allowing air and/or water to evacuate

DUOVENT- DUO

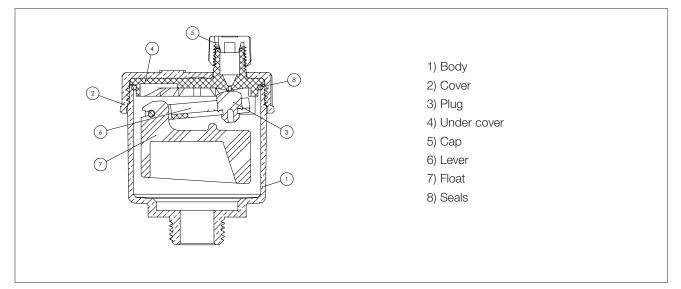


Technical features		
Maximum pressure	12 bar	
Maximum working pressure	12 bar	
Maximum working temperature	115°C	

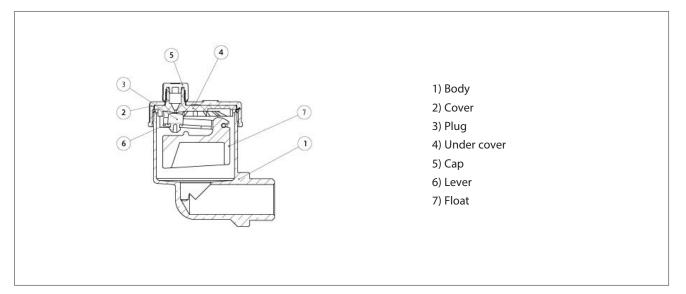
Design features	
Body	Brass CW617N
Cover	Brass CW617N
Plug	EPDM rubber
Сар	Polyamide
Lever	Polyacetal
Float	High density expanded polyethylene
Seal	NBR rubber
Connections	G3/8, G1/2, G3/4 ISO 228/1
Under cap	Polyammide



NEW INTERVENT - INT



NEW INTERVENT- INT/AV15

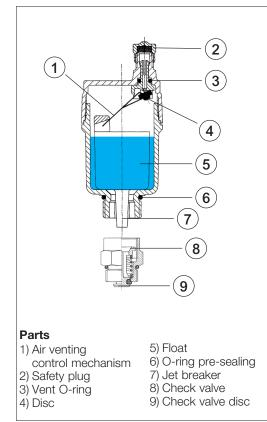


Technical features		
Maximum pressure	12 bar	
Maximum working pressure	12 bar	
Maximum working temperature	115°C	

	Brass CW617N
Body	
Cover	Brass CW617N
Lever	Polyacetal
Float	High density expanded polyethylene
Plug	EPDM rubber
Seal	NBR rubber
Сар	Polyammide
Connections	G1/2 ISO 228/1
Under cap	Polyammide



FLOATVENT - 2161C



Minimum operating pressure			
	10 bar		
re	115°C		
	water, including with glycol ≤ 50%		
Valve body CW			
Float stat			
EPD	MC		
silic	one rubber		
stainless steel			
EPD	EPDM		
stai	nless steel		
PA	with fibreglass		
	CW stal EPI silic stai EPI stai		

polyacetal

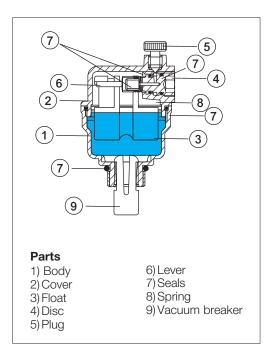
G3/8, G1/2, G3/4, G1 DIN-ISO 228/1

MICROVENT

MICROVENT MKV, MKVR, MKL and MKLR Series valves are equipped with a vacuum breaker, in the vicinity of the threaded connection, designed to improve the air venting characteristics. The vacuum breaker is not fitted if the MICROVENT valve is supplied with an **RIA Series** shut-off valve, as the latter is already equipped with a vacuum breaker.

Vacuum breaker

Connections

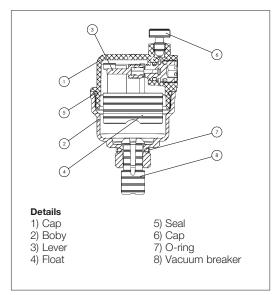


Technical features		
Maximum pressure	12 bar	
Maximum operating pressure	bar	
Maximum operating temperature	110°C	

Features	
Body	CW617N brass
Cover	CW617N brass
Float	high-density expanded polythene
Disc	polyphenylene oxide
Plug	fibreglass-reinforced polyphenylene oxide
Lever	fibreglass-reinforced polyphenylene oxide
Seals	NBR
Spring	stainless steel
Vacuum breaker	polyacetal
Connections	G3/8, G1/2 ISO 228/1



HYBRIVENT



Technical features				
Maximum pressure	12 bar			
Maximum working pressure	bar			
Maximum working temperature	110°C			

Design features	
Body	Brass CW617N
Cover	Polyamide
Float	High density expanded polyethylene
Plug	Polyphenylene oxide
Сар	Polyphenylene oxide, reinforced glass fiber
Lever	Polyphenylene oxide, reinforced glass fiber
Seal	NBR rubber
Spring	Stainless steel
Vacuum breaker	Polyacetal
Connections	G3/8, G1/2 ISO 228/1

MAXIVENT

Due to its considerable size, the **MAXIVENT MXV Series** air vent valve is used for automatically venting air from large water distribution pipes (e.g. distribution manifolds in the central system, on risers) and in all cases where large quantities of air have to be removed from the system. **MAXIVENT** is also equipped with a manual air vent valve.

Technical features			
Maximum discharge pressure	6 bar		
Maximum operating pressure	12 bar		
Minimum sealing pressure	0.1 bar		
Maximum operating temperature	100°C		

Features		
Body	GJS-400-15 cast iron entirely coated with epoxy resin	
Cover	GJS-400-15 cast iron entirely coated with epoxy resin	
Manual vent valve	chrome-plated brass	
Lever	stainless steel	
Disc	NBR	
Float	high-density expanded polythene	
Seals	NBR	
Сар	brass	
Inlet connection	F 3/4" - 1" - 1"1/4 DIN-ISO 228/1	
Outlet connection	F 3/8" DIN-ISO 228/1 in brass	



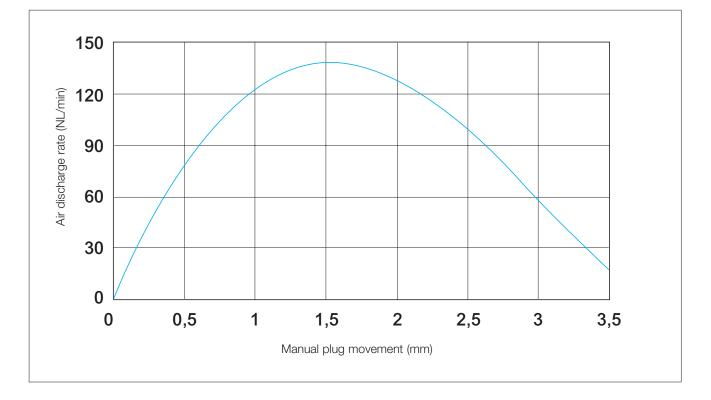
Charts

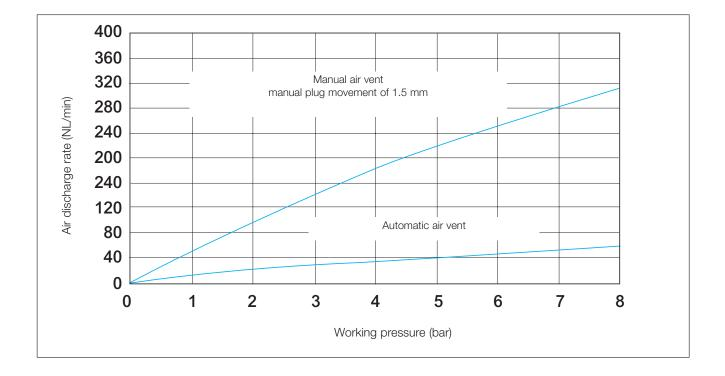
DUOVENT

Air discharge rate - Operating pressure

(comparison between manual and automatic venting)

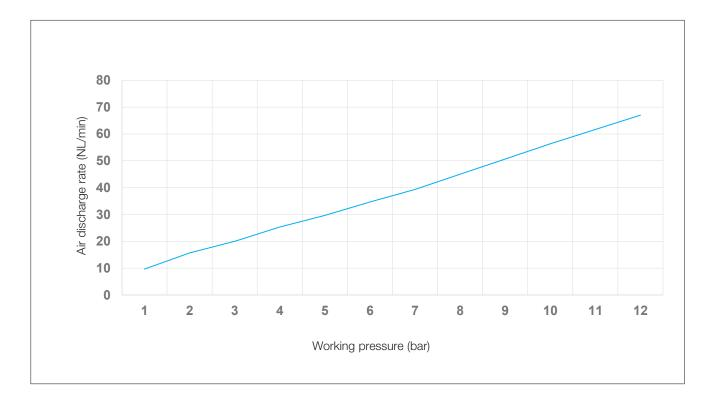
The following diagram shows the automatic and manual venting curves in relation to pressure, assuming a manual plug movement of 1.5 mm. It is clear that the manual venting allows an appreciable increasing in the discharge rate of DUOVENT.





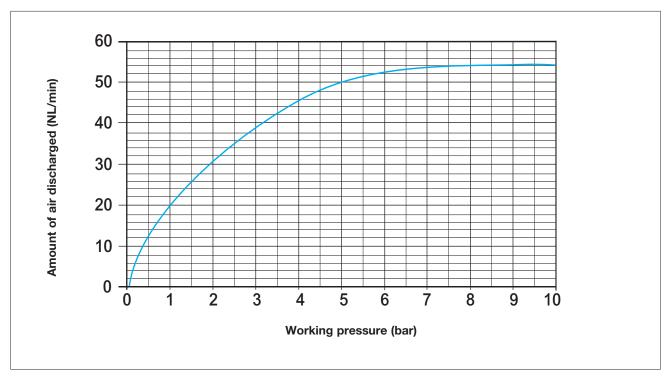


NEW INTERVENT



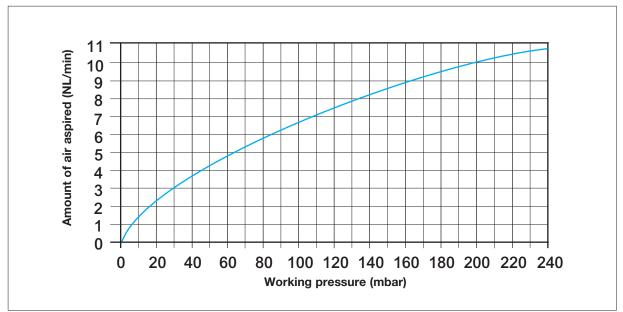
FLOATVENT - 2161C

Discharge capacity

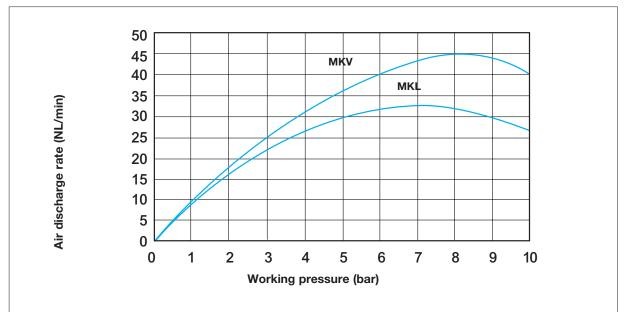




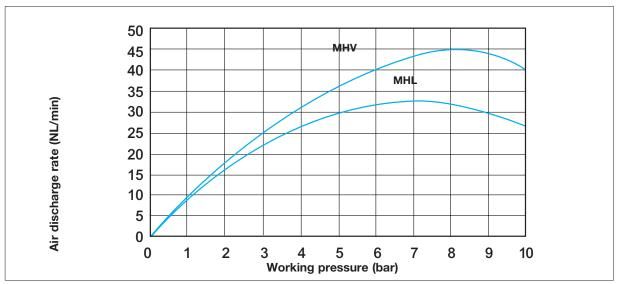
Suction capacity



MICROVENT

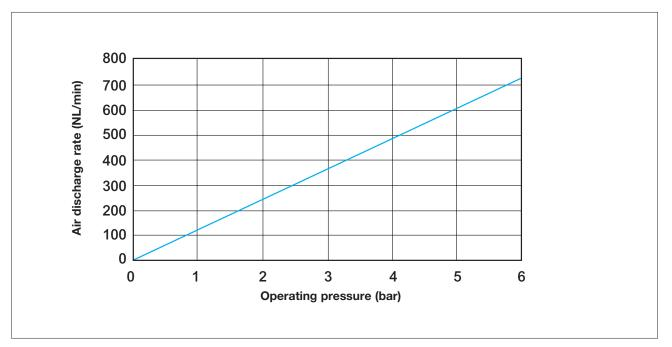


HYBRIVENT





MAXIVENT



Installation

The **DUOVENT, NEW INTERVENT, FLOATVENT, MINIVENT, HYBRIVENT** and **MAXIVENT Series** air vent valves are normally installed:

- at the top of risers in heating systems with a closed expansion vessel;

- on distribution manifolds:

- directly in the boiler.

In order to ensure maximum air venting efficiency, it is advisable to install the valves in those points where water speed is relatively low. After installation, in order to allow perfect air venting, unscrew the protective cap by at least two turns (such condition ensures the vent characteristics as given in the previous diagram).

When it is necessary to mount a DUOVENT, NEW INTERVENT, MINIVENT or HYBRIVENT valve provided with vacuum breaker tongue on a RIA shut-off valve, merely lift out the tongue with two fingers.

Maintenance

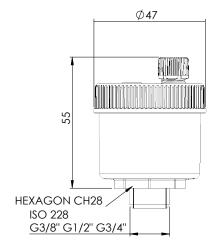
Normally the **DUOVENT, NEW INTERVENT, FLOATVENT, MINIVENT, HYBRIVENT** and **MAXIVENT Series** valves do not require maintenance.

If the **DUO**, **INT**, **2161C**, **MKV**, **MKL**, **MHV** or **MHL Series** have to be replaced, the use of the **RIA** or **2311C Series** check valves allows this operation to be performed without the system having to be emptied.

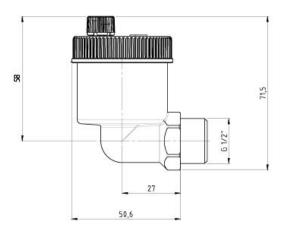


Overall dimensions (mm)

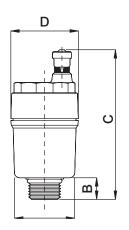
DUO/INT



INT/AV15

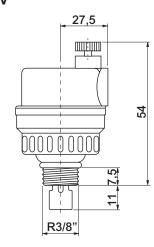


2161C

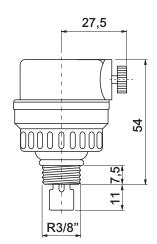


DN	A	В	С	D
3/8"	30	10	77	36
1/2"	30	10	77	36
3/4"	32	12	79	36
1"	37	12	79	36

MKV



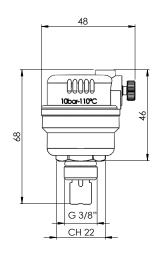
MKL

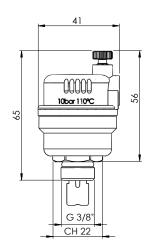




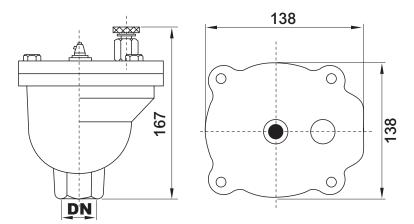


MHV

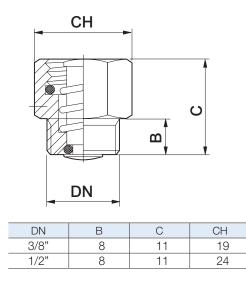




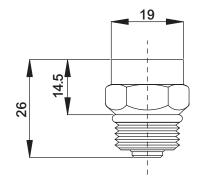
MXV - 3/4" - 1" - 1.1/4"







2311C



Specification text

DUO Series

Automatic and manual air vent valve **DUO Series** – WATTS brand with removable cover for inspection. Body and cover in brass CW617N. Corrosion-resistant polyethylene float. PN 12. Maximum working pressure: 12 bar. Maximum working temperature: 115°C. Automatic venting capacity at 3 bar: 20 l/min. Manual venting capacity at 3 bar: 100 l/min. Also suitable for water containing additive (glycol up to 50%).

INT Series

Automatic and manual air vent valve **NEW INTERVENT Series** – WATTS brand with removable cover for inspection. Body and cover in brass CW617N. Corrosion-resistant polyethylene float. PN 12. Maximum working pressure: 12 bar. Maximum working temperature: 115°C. Also suitable for water containing additive (glycol up to 50%).

INT/AV15 Series

Automatic and manual air vent valve **NEW INTERVENT Series** – WATTS brand for inspection and lateral connection. ody and cover in brass CW617N. Corrosion-resistant polyethylene float. PN 12. Maximum working pressure: 12 bar. Maximum working temperature: 115°C. Also suitable for water containing additive (glycol up to 50%).

2161C Series

Vertical automatic air vent valve FLOATVENT **2161C Series** – WATTS brand. CW617N brass body. Equipped with O-ring. Suitable for installation on the head connections of coplanar manifolds. PN 10 bar. Max. temperature: 110°C.

MKV Series

Vertical automatic air vent valve MICROVENT **MKV Series** – WATTS brand. CW617N brass body and cover. Equipped with O-ring. PN12. Maximum working pressure: 10 bar Max. temperature: 110°C. Also suitable for water with additive (glycol up to 50%)

MKL Series

Lateral automatic air vent valve MICROVENT **MKL Series** – WATTS brand. CW617N brass body and cover. Equipped with O-ring. PN12. Maximum working pressure: 10 bar Max. temperature: 110°C. Also suitable for water with additive (glycol up to 50%)

MHV Series

Automatic Vertical Air Vent Valve Series HYBRIVENT **MHV Series** – WATTS brand. Brass body CW617N. Composite cover. Pre-sealed connection with O-Ring. PN12. Maximum working pressure: 10 bar. Maximum operating temperature: 110°C. Also suitable for added water (glycols up to 50%)

MHL Series

Automatic Vertical Air Vent Valve Series HYBRIVENT **MHL Series** – WATTS brand. Brass body CW617N. Composite cover. Pre-sealed connection with O-Ring. PN12. Maximum working pressure: 10 bar. Maximum operating temperature: 110°C. Also suitable for added water (glycols up to 50%)

MXV Series

High-flow automatic air vent valve MAXIVENT **MXV Series** – WATTS brand. Equipped with manual vent valve. Cast iron body and cover with epoxy paint finish. PN 12 bar. Max. operating temperature: 100°C. 3/8"F air outlet connection.

The descriptions and photographs contained in this product specification sheet are supplied by way of information only and are not binding. Watts Industries reserves the right to carry out any technical and design improvements to its products without prior notice. Warranty: All sales and contracts for sale are expressly conditioned on the buyer's assent to Watts terms and conditions found on its website at www.watts.eu. Watts hereby objects to any term, different from or additional to Watts terms, contained in any buyer communication in any form, unless agreed to in a writing signed by an officer of Watts.





Watts Industries Italia S.r.I. Via Brenno, 21 • 20853 Biassono (MB) • Italy Tel. +39 039 4986.1 • Fax +39 039 4986.222 infowattsitalia@wattswater.com • www.watts.eu