# **ISOMIX-HC**

Control unit for panel heating/cooling systems including Weather Compensation Control

# **Technical Data Sheet**







## **Description and application**

The **ISOMIX-HC** is a control unit with weather-compensated control in radiant panel heating/cooling systems. The supply temperature is regulated by the integrated HEATING/COOLING controller in accordance with the external temperature by means of a selectable heating/cooling curve.



#### Control unit ISOMIX-HC

Ready-to-mount, compact, weather-compensated control unit for radiant panel heating/cooling systems up to 14 kW heat demand. Pump 130 mm, mixing valve with 3-position actuator, temperature limiter, CC-HC climate controller with supply and outdoor temperature sensors. The climate controller is pre-wired to the pump, temperature limiter and actuator. Can be mounted on the right or left side of the manifold. Suitable for all Watts 1" M heating circuit manifolds. Nickel plated. Insulating shell available as an accessory.

Туре	Part no.	Circulation pump	Weight
ISOMIX-HC	10084160	Wilo Para SCU/6	4.72 kg
ISOMIX-HC	10084634	Grundfos UPM3A7	4.95 kg
ISOMIX-HC	10087335	Lowara Eco2/6	4,90 kg
Insulating shell	10085876	Insulation Isomix-F(HC)	0,25 kg

#### **Technical characteristics and materials**

Technical characteristics	
Operating ambient temperature:	0-40 °C
Operating medium temperature:	0-80 °C
Max. operating pressure:	10 bar
Setting range of supply temperature:	5-100 °C
Heat demand:	approx. 14kW, ∆T=10K
Voltage:	230 V - 50 Hz
Kvs value:	3.55
Differential pressure:	max. 500 mbar
Connections primary circuit:	1" M with flat seals
Connections secondary circuit:	1" union nut with flat seals

Materials		
Fittings:	brass CW617 N, nickel plated	
Plastics:	impact and temperature resistant	
Flat seals:	AFM 34/2	
O-rings:	EPDM	

#### **Structure**

- 1 Circulation pump 130 mm
- 2 3-position actuator
- 3 Mixing valve
- 4 Plastic insert check valve
- 5 Climatic controller CC-HC
- 6 Outdoor sensor
- 7 Supply temperature sensor connection 1/s" (in scope of delivery)
- 8 Temperature limiter
- 9 Return temperature sensor connection 1/8" (option)
- 10 Thermometer
- A Primary supply 1" M, flat seals
- B Primary return 1" M, flat seals
- C Surface heating/cooling supply (1" union nut)
- D Surface heating/cooling return (1" union nut)





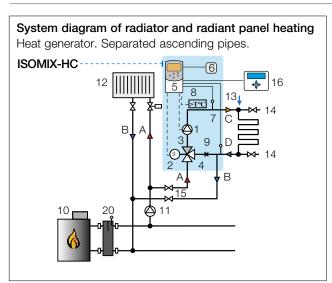


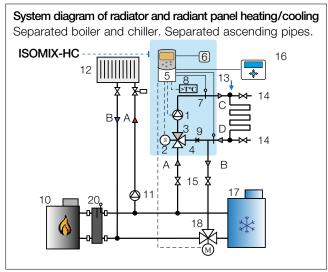


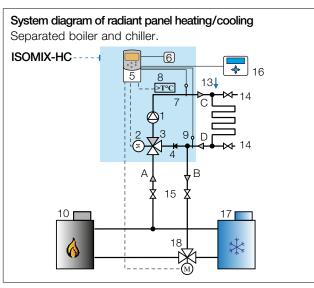
### **Operation**

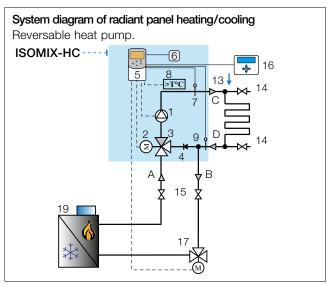
The supply temperature setpoint determined by the climatic controller (5) based on the outdoor temperature and heating curve is constantly monitored by the supply temperature sensor (7). In case of temperature fluctuations, the controller (5) causes the 3-position actuator (2) to open or close the mixing valve (3) or to maintain the valve position, when the setpoint is reached. The hot water from the primary circuit (A) supplied via the mixing valve (3) mixes with the water from the return of the radiant panel heating (D). The mixed water is distributed via the circulation pump (1) to the heating circuit manifold and from there to the connected floor heating circuits. The supply temperature can be read off the climatic controller (5). Check valve (6) prevents a short-circuit of the primary circuit. The temperature limiter (8) switches off the circulating pump (1), when the supply temperature is exceeded, thus preventing the panel heating system from overheating. Optionally, a room thermostat or radio hygrostat (16) can be used to monitor room temperature and humidity in a reference room. The outdoor temperature sensor is optionally available as a radio version. Watts offers a 433 MHz antenna as an accessory for communication of the radio hygrostat or radio outdoor sensor with the climatic controller.

### **Examples of applications**







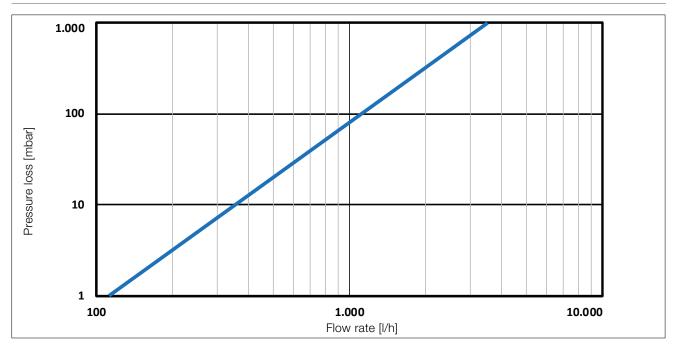


- 1 Circulation pump for panel heating/cooling
- 2 3-position actuator
- 3 Mixing valve
- 4 Check valve
- 5 Climatic controller CC-HC
- 6 Outdoor temperature sensor
- 7 Supply temperature sensor
- 8 Temperature limiter
- 9 Return temperature sensor (option)

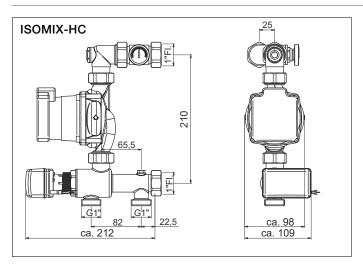
- 10 Heat generator
- 11 Primary circulation pump
- 12 Heating element / radiator
- 13 Heating manifold (e.g. HKV2013AF)
- 14 Fill and drain cocks
- 15 Shut-off valves (recommendable)
- 16 Room thermostat or optional Radio-Hygrostat
- 17 Chiller
- 18 Zone valve

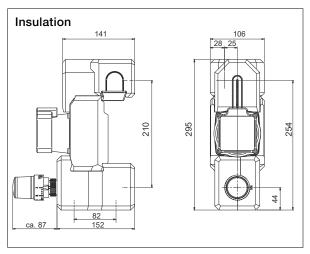
- 19 Reversible heat pump (heating and cooling)
- 20 Hydraulic separator
- A Primary supply
- B Primary return
- C Panel heating/cooling supply
- D Panel heating/cooling return

#### **Pressure loss curve**



# **Overall dimensions [mm]**





# **Specification text**

Ready-to-mount, compact, weather-compensated control unit for radiant panel heating/cooling systems up to 14 kW heat demand. Pump 130 mm, mixing valve with 3-position actuator, temperature limiter, CC-HC climate controller with supply and outdoor temperature sensors. The climate controller is pre-wired to the pump, temperature limiter and actuator. Can be mounted on the right or left side of the manifold. Suitable for all Watts 1" M heating circuit manifolds. Nickel plated. Insulating shell available as an accessory.

The descriptions and photographs contained in this product specification sheet are supplied by way of information only and are not binding. Watts Industries reserves the right to carry out any technical and design improvements to its products without prior notice.

Warranty: All sales and contracts for sale are expressly conditioned on the buyer's assent to Watts terms and conditions found on its website at www.watts.eu/en/gtc. Watts hereby objects to any term, different from or additional to Watts terms, contained in any buyer communication in any form, unless agreed to in a writing signed by an officer of Watts.

